



## **CONTROL**PRO®

## **HYDRAULIC BRAKE TRUCK**





P/N PBAC16G2H-H

- Split-line hydraulic system provides even sideto-side braking for true linear descent
- Stronger, heavy duty wheel brackets increase load capacity
- Ergonomic kick bar assists with loading, unloading and breaking back loads
- Brake components are fully serviceable, equating to less down time


	SPECIFICATIONS	
	PBA9B3UA46E	PBAC16G2H-H
Capacity	600 lbs.	600 lbs.
Frame Height	60	39
Overall Height	68	60
Overall Width	20-¾"	20-1/2"
Overall Depth	18-½"	20"
Nose Dimensions	18" wide x 7-½" deep	18" wide x 9" deep
Weight	48 lbs.	36 lbs.
Wheels	10" 4-ply pneumatic	10" microcellular foam

Patent - www.magliner.com/patents

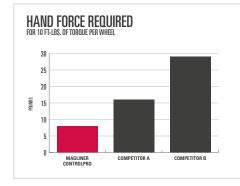
## **Features**



- Adjustable brake lever grip width no tools required
- Lever can be mounted for right hand or left hand use
- The amount of lever stroke required to activate braking power is minimal one finger

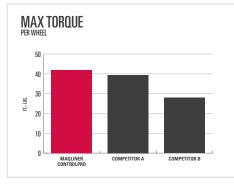


- Up to 50% advantage in braking over competitors' brake performance
- Self-cleaning disc brakes provide consistent performance in all weather conditions



#### REDUCED MUSCLE STRAIN

With up to 3 times less muscle exertion required to slow the truck, hand and forearm fatigue is reduced.



#### INCREASED Braking Power

ControlPRO brake technology outperforms other brake mechanisms such as drum and single disc brakes.

## HYDRAULIC BRAKE TRUCK OPTIONS

#### **FRAMES**

P/N	M/N	HT.(//V.)	WT.(LBS.)
302653	С	39	6.5
304235	9	60	7.5

Straight back with 2-1/8" cross braces.



#### **DIE-CAST NOSES**



ALUMINUM				
P/N	M/N	W"	D"	WT.(LBS.)
300200	AA	14	7-1/2	4.0
300201	UA	18	7-1/2	5.0

ı	MAGNESIUM				
ı	P/N	M/N	W"	D"	WT.(LBS.)
	300204	AM	14	7-1/2	2.5
	300197	HM	14	12	3.0
	300205	UM	18	7-1/2	3.0

Designed using either aluminum or magnesium alloys chosen for high strength and corrosion resistance. Aluminum is more rigid and best suited for moderate to mild climates. Magnesium is lighter than aluminum, more flexible and is the best option in cold climates or freezer deliveries.

#### EXTRUDED ALUMINUM NOSES (Flush mount only)





_				
P/N	M/N	W"	FLUSH MOUNT D"	WT.(LBS.)
300244	E1	14	9	4.5
300254	E2	14	9	5.0
300245	G1	18	9	5.5
300248	G2	18	9	6.0
300203	K1	16	12	7.0
300215	K2	20	12	8.5

 $6000\ series$  alloy designed with a tapered profile and leading edge for ease of use and maximum strength to weight ratio.


## STEEL NOSES (Flush mount only) \_ Width · Width 1

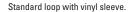
ı				FLUSH MOUNT	
ı	P/N	M/N	W"	D"	WT.(LBS.)
	300544	E3	14	9	9.5
	300554	E4	14	9	10.5
	300545	G3	18	9	11.5
	300548	G4	18	9	13.5

High strength, low alloy powder coated steel with machined edge for easily sliding under loads

#### HANDLES FOR 302653 (C) FRAME ONLY

#### **HORIZONTAL LOOP**





# **SINGLE GRIP** WT.(LBS.)

304275 Welded pistol grip.

#### **DOUBLE GRIP**



Bolted double grip with universal brace.

## VERTICAL LOOP

60

13C

3.5



2.35 300978 15C 3.5

Welded vertical loop.

#### HANDLES FOR 304235 (9) FRAME ONLY

#### **VERTICAL LOOP**



Adjustable welded vertical loop.



Adjustable loop with vinyl sleeve.

#### **SHEPHERD**



Adjustable shepherd handle with


#### PISTOL GRIP



Adjustable dual pistol grip.

## **HYDRAULIC BRAKE OPTIONS & ACCESSORIES**

#### **MICROCELLULAR WHEELS**



Puncture resistant, non-marking tire on one-piece




Puncture resistant, non-marking tire on one-piece high-density, interlocking polyethylene hub with semi-precision bearings

1070




Puncture resistant, non-marking tire on one-piece high-density, interlocking polyethylene hub with semiprecision bearings.



Puncture resistant, non-marking tire on one-piece high-density, interlocking polyethylene hub with semiprecision bearings.

#### **PNEUMATIC WHEELS**



4-Ply tube-type tire with three-piece offset hub and semiprecision bearings.



4-Ply tube-type tire with three-piece offset hub and semiprecision bearings.

## Accessories

304263



	10 VI	1
P/N	HT.(IN.)	WT.(LBS.)
40010F	60	2.0
40011F	68	2.5

Hi-U frame extension with foam sleeve (hardware required). Available for 302653(C) frame only.

304174

Extractor handle easily pulls a

truck out from under loads.



P/N	HT.(//V.)	WT.(LBS.,
86351	39	1.0
86361	60	1.5

Bolt-on vertical strap.

304260

WT.(IBS)



P/N	Н"	W"	WT.(LBS.)
302520	9.75	3.75	2
Wheel guards prevent loads from rubbing against hand truck wheels.			



P/N	WT.(LBS.)
86432	2.5

Heavy-duty extruded stair climbers with adjustable angle and replaceable glide bars.



Heavy-duty cast stair climbers with
replaceable low-friction polymer
glide bars.

### FOLDING NOSES (300 Pound Capacity) WT.(LBS.) 301019 Low-profile formed aluminum extension. WT.(LBS.) 301025 Extruded aluminum channel extension. WT.(LBS.) 301026 F3 4.5 Extruded aluminum channel extension.



magliner.com

- 1205 West Cedar Street | Standish, MI 48658
- **1.800.MAGLINE** (624.5463) (989) 512.1000 (Outside U.S. & Canada)
- ₱ Fax: (989) 803.5941